**Scientific Paper** 

# Laboratory study on asphalt mixture modified by polyacronitrile fibres and reclaimed asphalt planings

#### Chiara Riccardi<sup>1</sup>\*, Michael P. Wistuba<sup>2</sup> and Di Wang<sup>3</sup>

<sup>1</sup>Research Professor, Braunschweig Pavement Engineering Centre, Technische Universität Braunschweig, 38106, Germany

<sup>2</sup>Professor, Braunschweig Pavement Engineering Centre, Technische Universität Braunschweig, 38106, Germany

<sup>3</sup>Ph.D. Candidate, Braunschweig Pavement Engineering Centre, Technische Universität Braunschweig, 38106, Germany

\*Corresponding author: E-mail. chiara.riccardi@tu-bs.de

Received: December 2, 2020; Revised: December 22, 2020; Accepted: December 24, 2020

### ABSTRACT

In this laboratory study, combined effects of polyacronitrile fibres and reclaimed asphalt planings on performance properties of asphalt mixtures were investigated. Performance properties of six asphalt mixtures in total were comparatively analyzed, always considering a standard mix design concept for asphalt binder courses. Three asphalt mixtures were prepared with fresh materials only: two asphalt mixtures were produced without incorporating fibres, one using unmodified plain binder of the type 50/70 Pen Grade (in the following used as reference mixture and therefore identified as *Ref.*), the other one using polymer modified binder of the type 40/100-65 Pen Grade (identified as *PmB*). The third one was a fibre reinforced asphalt mixture (*FRAM*), composed of 50/70 Pen Grade binder, and 0.15% by total weight of the asphalt mixture of polyacronitrile fibres added directly in the drum to the aggregates. In addition, three more asphalt mixtures were prepared similarly, but 50% of the total mass was replaced by recycled material originating from reclaimed asphalt planings (RAP). These three mixtures containing RAP were identified as *Ref.+RAP*, *PmB+RAP*, and *FRAM+RAP*. All six asphalt mixtures were subjected to performance tests: wheel tracking tests were conducted in the high temperature range to study permanent deformation resistance, indirect tensile tests were conducted at intermediate temperatures to study fatigue resistance, and thermal stress restrained specimen tests were conducted at low temperatures to study resistance to thermal cracking. Test results indicate that asphalt mixture modification by polyacronitrile fibres and reclaimed asphalt planings results in acceptable performance properties, and potentially improves high and intermediate temperature properties.

Keywords: Polyacronitrile fibre, reclaimed asphalt planings (RAP), fibre reinforced, asphalt mixture performance



## 1. Motivation

In literature, plenty of information can be found on the effects of fibre modification of asphalt mixtures. However, there is limited information on polyacronitrile fibres. Preliminary work was provided by Slebi-Acevedo et al. (2019 and 2020) and Bueno and Poulikakos (2020), who studied polyacrylonitrile fibres and aramid fibres comparatively. Similar mechanical properties were found, however, better thermostability was identified for polyacrylonitrile fibres. This study provides more basic information on the combined effects of polyacronitrile fibres and reclaimed asphalt planings (RAP) on performance properties of asphalt mixtures in various temperature ranges.

## 2. Materials

Six asphalt mixtures were produced in laboratory, always following a standard mix design concept for asphalt binder courses with maximum aggregate size of 22 mm (according to German technical specifications, TL Asphalt-StB, 2013). Natural aggregate of the type *Gabbro* and a target binder content of 4.4% were used for all mixtures. The gradation curve is reported in Fig. 1.

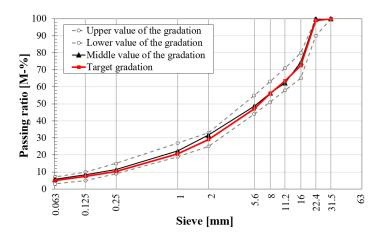


Fig. 1. Standard grading curve used for all asphalt mixtures (acc. to TL Asphalt-StB, 2013)

Two different binders were used for producing the asphalt mixture: a plain binder 50/70 Pen Grade (acc. to EN 12591, 2015), and a polymer modified binder 40/100-65 Pen Grade (acc. to DIN EN 14023, 2010). The properties of the used binders are reported in Table 1.

| Binder type | Penetration [dmm] | Softening Point [°C] |  |
|-------------|-------------------|----------------------|--|
| 50/70       | 58                | 48.2                 |  |
| 40/100-65   | 64                | 75                   |  |

Table 1. Properties of the binders

Polyacrylonitrile fibres were used in the present study with a nominal length of 4 mm and a nominal diameter of 10  $\mu$ m, their appearance is illustrated in Fig. 2. Some characteristics of the fibres, provided by the producer, are listed in Table 2. More information on thermal and chemical properties of these fibres, and of the microstructure of polyacronitrile fibres incorporation with mixtures can be found in Bueno and Poulikakos (2020).



Fig. 2. Polyacronitrile fibers

#### Table 2. Characteristics of polyacronitrile fibres

| Characterization             | Description or parameters  |
|------------------------------|--|
| Form                         | staple fibers  |
| Appearance                   | bright straw yellow gold   |
| Density (g/cm <sup>3</sup> ) | 1.18   |
| Humidity [%]                 | <2 or 18   |
| Tenacity (MPa)               | > 708  |
| Elastic modulus (MPa)        | 16,500   |
| Elongation at break (%)      | <13  |
| $T_g^*$ in air [°C]          | 100  |
| $T_m^*$ in air [°C]          | 330  |
| Chemical resistance          | all chemicals except Dimethylacetamide (DMAC); Dimethyl sulfoxide (DMSO);<br>Dimethylformamide (DMF); ZnCl <sub>2</sub> ; Sodium thiocyanate (NaSCN) |
| Other resistance             | Ultraviolet (UV), rot and weathering   |

#### 2.1 Asphalt mixtures with fresh materials

Three asphalt mixtures were prepared with fresh materials only (Table 3): two asphalt mixtures were produced without incorporating fibres, one using unmodified penetration grade plain binder of the type 50/70 (acc. to EN 12591, 2015), which was in the following used as reference mixture and therefore was identified as *Ref.* For the other one, polymer modified binder of the type 40/100-65 Pen Grade (acc. to DIN EN 14023, 2010) was used and identified as *PmB*. The third one was a fibre reinforced asphalt mixture (*FRAM*), composed of reference bitumen 50/70 Pen Grade and polyacronitrile fibres by 0.15% of the total weight of the asphalt mixture, as suggested by the producer. The fibres were added directly to the drum together with the pre-heated aggregates and filler and they were mixed for around 1 minute. Then the pre-heated bitumen was added and mixed for another 2 minutes.

#### 2.2 Asphalt mixtures with reclaimed asphalt planings

In addition, three more asphalt mixtures were prepared similarly, but 50% of the total mass was replaced by recycled material originating from RAP. These three mixtures were identified as *Ref.*+*RAP*, *PmB*+*RAP*, and *FRAM*+*RAP* (Table 3). All six asphalt mixtures were subsequently subjected to performance tests.

| Mixture ID | Binder type        | Binder content<br>[wt. %] | Fibre content<br>[wt. %] | Void content<br>[%] |
|------------|--------------------|---------------------------|--------------------------|---------------------|
| Ref.       | 50/70              | 4.4                       | 0                        | 6.8                 |
| PmB        | 40/100-65          | 4.4                       | 0                        | 6.5                 |
| FRAM       | 50/70              | 4.4                       | 0.15                     | 6.0                 |
| Ref.+RAP   | 50/70 + 50%RAP     | 4.4                       | 0                        | 5.5                 |
| PmB+RAP    | 40/100-65 + 50%RAP | 4.4                       | 0                        | 5.2                 |
| FRAM+RAP   | 50/70 + 50%RAP     | 4.4                       | 0.15                     | 4.3                 |

Table 3. Asphalt mixtures investigated in this study

A RAP source originating from a 10 years surface course in Lower Saxony, Germany was used. The binder type within the RAP source was originally a plain binder with a Pen Grade of 50/70, which is characterized today by a Penetration of 18.6 dmm and a softening point of 65°C.

The physical, geometrical and mechanical properties of the RAP sources were determined in accordance with European Standards: Bitumen recovery through rotary evaporator (EN 12697-3, 2013); determination of particle size distribution (EN 12697-2, 2015); determination of maximum density (EN 12697-5, 2019); and considering the material specifications for reclaimed asphalt given by EN 13108-8 (2016).

In particular, the black curves and the white curves (after binder extraction) were determined of five different RAP samples (Fig. 3), each of a mass of 2500 g. For these samples an average binder content of 4.93 mass-%, and a maximum specific gravity of 2.925 g/cm<sup>3</sup> were identified.

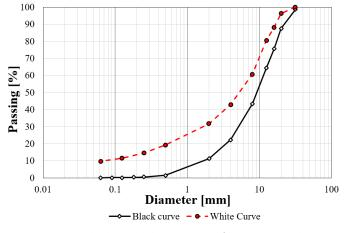


Fig. 3. Black and white curves of RAP material

## 3. Performance tests

Wheel tracking tests were conducted in the high temperature range to study permanent deformation resistance (according to European Standard EN 12697-22, 2020), indirect tensile tests were conducted at intermediate temperatures to study fatigue resistance (EN 12697-24, 2018), and thermal stress restrained specimen tests were conducted at low temperatures to study resistance to thermal cracking (EN 12697-46, 2012).

#### 3.1 Specimen preparation

Prior to performance testing, the asphalt mixtures where compacted in the laboratory to obtain slabs, according to the German segmented steel roller compaction method (Wistuba, 2016). These slabs with dimensions of 500 mm × 180 mm × 100 mm were used to perform wheel tracking tests, while for indirect tensile tests cores of 100 mm in diameter were drilled from the slabs and shortened to a length of 40 mm, and for the thermal stress restrained specimen tests prismatic asphalt beams with dimensions of  $50 \times 50 \times 160$  mm<sup>3</sup> were sewed from the slabs.

#### 3.2 Resistance to permanent deformation

Permanent deformation resistance was tested through Hamburg wheel tracking test (large device). During the test, the slabs (two samples for each asphalt mixture type) were repeatedly loaded by the passing rubber wheel at a constant temperature of 60°C. As a result, absolute rut depth was determined after 20000 load cycles, and the mean slope of the rutting curve was calculated after any 1000 cycles.

#### 3.3 Resistance to fatigue

During the indirect tensile test, a cylindrical asphalt mixture specimen with a diameter of 100 mm and a height of 40 mm was subjected to a continuous sinusoidal load at a frequency of 10 Hz and at a constant temperature of 20°C. Through the vertical load, a state of strain is produced in the middle of the specimen that provokes micro-cracks which accumulate until failure (significant change in stiffness modulus due to macro-cracking). Five load amplitudes  $\sigma_0$  were applied (Table 4), where the smallest loading amplitude provoked failure after 10<sup>6</sup> load cycles, while at the largest amplitude the specimen resisted at least 10<sup>3</sup> cycles without failure. At least three samples for each of the five stress levels were tested. From these tests, the number of load cycles  $N_{macro}$  (when energy ratio reached its peak value) is obtained, as well as the material characteristic fatigue law represented by the Wöhler curve. Detailed information on parameter calculation can be found in a previous study (Walther et al., 2019).

| Table 4. Stress | levels a | applied | for th | e fatigue | tests |
|-----------------|----------|---------|--------|-----------|-------|
|-----------------|----------|---------|--------|-----------|-------|

| Mixture ID | $\sigma_0$ [MPa]             |  |
|------------|------------------------------|--|
| Ref.       | 0.15, 0.20, 0.25, 0.30, 0.35 |  |
| PmB        | 0.20, 0.25, 0.30, 0.35, 0.40 |  |
| FRAM       | 0.10, 0.15, 0.20, 0.25, 0.35 |  |
| Ref.+RAP   | 0.30, 0.35, 0.40, 0.45, 0.50 |  |
| PmB+RAP    | 0.30, 0.40, 0.50, 0.60, 0.70 |  |
| FRAM+RAP   | 0.35, 0.40, 0.50, 0.60, 0.70 |  |

#### 3.4 Resistance to thermal cracking

To evaluate the performance of the mixtures at low temperature, the Thermal Stress Restrained Specimen Test (TSRST) was carried out in accordance with EN 12697-46 (2012). During this test, the specimen is held at constant length, while its temperature is decreased from a starting temperature of  $+20^{\circ}$ C, with a constant cooling rate of  $\Delta T = -10^{\circ}$ C/h. A close-loop control system keeps specimen at constant length. Due to the prohibited thermal shrinkage, the specimen is subjected to an increasing (cryogenic) tensile stress. The test ends at a

minimum test temperature of T = -40°C or at failure, when the cryogenic stress reaches the tensile strength of the asphalt sample. As a result, the temperature at fracture,  $T_F$ , and the corresponding stress,  $\sigma_F$ , are registered.

## 4. Results and Analyses

#### 4.1 Results from wheel tracking tests

The results from wheel tracking tests in terms of absolute rut depth after 20000 cycles and slope of the curve at 1000 cycles are summarized in Table 5.

All asphalt mixtures prepared with fresh materials show good rutting performance. In particular, *PmB* mixture shows highest rutting resistance, while for *Ref.* mixture is the worst. Using polyacronitrile fibres is of advantage if compared to the reference mixture, however *PmB* mixtures performed better.

In the case of asphalt mixtures prepared with RAP, improved rutting resistance was found. This was attributed to the aged hardened binder contained in RAP materials, improving the stiffness of asphalt mixtures in general. For *Ref.*+*RAP* material rutting performance is worst, while the *FRAM*+*RAP* material showed highest resistance to permanent deformation. Therefore, it can be concluded that the use of polyacronitrile fibers and RAP improved resistance to permanent deformation.

| Mixture ID | Slope [mm/1000 cycles] | Final rut depth [mm] |
|------------|------------------------|----------------------|
| Ref.       | 0.030                  | 2.32                 |
| PmB        | 0.016                  | 1.42                 |
| FRAM       | 0.021                  | 2.15                 |
| Ref.+RAP   | 0.016                  | 1.88                 |
| PmB+RAP    | 0.011                  | 1.64                 |
| FRAM+RAP   | 0.009                  | 1.58                 |

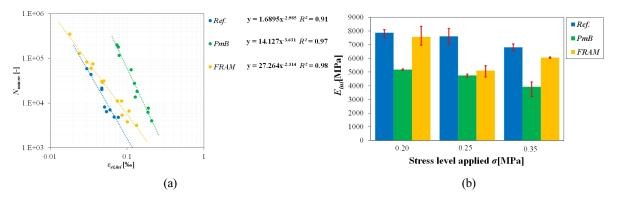
Table 5. Results from wheel tracking tests

#### 4.2 Results from indirect tensile tests

In Figs. 4 and 5, the Wöhler curves and initial stiffness values obtained at same stress levels are illustrated for all tested materials.

As shown in Fig. 4, acceptable repeatability was found at each stress level for all mixtures. Wöhler curves of the asphalt mixtures produced with fresh materials result in correlation coefficients ( $R^2$ ) above 0.9. *FRAM* material results in best fatigue performance for higher strain levels (higher than 0.6 ‰, which is the value of the intersection between the two fatigue lines of *FRAM* and *PmB* mixtures), since the slope of the fatigue line

of the *PmB* material is higher than the slope of the FRAM mixture. However, considering all strain levels, fatigue resistance of *FRAM* material can be evaluated between *PmB* material and *Ref.* material, indicating an inferior fatigue performance with respect to *PmB* material, and a better fatigue performance with respect to *Ref.* material. This can be attributed to the much higher initial stiffness level observed for *FRAM* material in comparison to *PmB* material (Fig. 4b).



**Fig. 4.** Results from indirect tensile tests for asphalt mixtures produced with fresh materials: a) Wöhler curves (*N<sub>macro</sub>* vs. initial strain level for the mixtures at *f*=10 Hz and at 20°C); and b) initial stiffness modulus vs. stress levels applied

Regarding the mixtures containing 50% of RAP (Fig. 5), i. e. FRAM+RAP material and the reference material *Ref.+RAP*, similar fatigue resistance was observed. However, the fatigue lines are almost in parallel to Wöhler curve of PmB+RAP material. In general, Wöhler curves are very close to one another, indicating almost comparable fatigue performance (Fig. 5a). This can be attributed to the effect of RAP on fatigue performance, as very similar initial stiffness values (Fig. 5b) were registered for the three different asphalt mixtures.

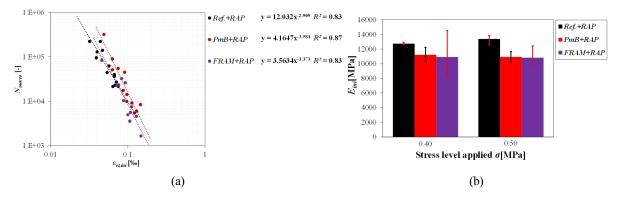


Fig. 5. Results from indirect tensile tests for asphalt mixtures produced with RAP: a) Wöhler curves (N<sub>macro</sub> vs. initial strain level for the mixtures at ≠10 Hz and at 20°C); and b) initial stiffness modulus vs. stress levels applied

#### 4.3 Results from thermal stress restrained specimen tests

The results of thermal stress restrained specimen tests are summarized in Table 6. When using fresh materials only, it can be seen that the addition of polyacronitrile fibres to 50/70 binder has a positive effect on fracture temperature, but not on fracture stress. *FRAM* material shows lower fracture temperature and fracture stress compared to *Ref.* material. Moreover, *FRAM* material does not perform as well as *PmB* material.

Regarding the mixtures with RAP, similar values were obtained for FRAM+RAP and Ref.+RAP materials, considering both fracture temperature and fracture stress. However, for PmB+RAP materials best thermal properties are obtained.

| Mixture ID | Fracture temperature $T_F$ [°C] | Fracture stress $\sigma_F$ [MPa] |
|------------|---------------------------------|----------------------------------|
| Ref.       | -19.1                           | 3,052                            |
| PmB        | -29.5                           | 4,687                            |
| FRAM       | -21.4                           | 2,655                            |
| Ref.+RAP   | -16.9                           | 3,650                            |
| PmB+RAP    | -23.0                           | 4,371                            |
| FRAM+RAP   | -16.2                           | 3,039                            |

Table 6. Results from thermal stress restrained specimen tests

# 5. Conclusions

Combined effects of polyacronitrile fibres and reclaimed asphalt planings (RAP) on performance properties of asphalt mixtures were investigated. While three asphalt mixtures were prepared with fresh materials only, three more asphalt mixtures were prepared similarly, but 50% of the total mass was replaced by recycled material originating from RAP. All six asphalt mixtures were subjected to performance tests: Wheel tracking tests were conducted in the high temperature range to study permanent deformation resistance, indirect tensile tests were conducted at intermediate temperatures to study fatigue resistance, and thermal stress restrained specimen tests were conducted at low temperatures to study resistance to thermal cracking.

The test results were analyzed in view of the influence of polyacronitrile fibres, and in view of using RAP. From the experimental analysis the following conclusion can be drawn:

 As regards high temperature performance, the asphalt mixtures with plain bitumen (with or without RAP) always result in lowest resistance to permanent deformation. As to asphalt mixtures without RAP, asphalt mixture with polymer modified binder showed best performance, while as to asphalt mixtures containing RAP, the mixture modified with polyacronitrile fibres showed best performance. It can be concluded that the addition of polyacronitrile fibres lead to superior rutting resistance, but without reaching the level of asphalt mixtures with polymer modified binder.

- 2. As regards intermediate temperature performance, the asphalt mixture with polyacronitrile fibres showed the highest resistance to fatigue at higher strain levels (greater than 0.6‰); while for other strain levels (lower than 0.6‰) it does not reach the level of asphalt mixtures produced with polymer modified binder. Regarding the asphalt mixtures containing RAP, similar fatigue properties were observed.
- 3. As regards low temperature performance, the asphalt mixtures with polymer modified binder (with or without RAP) always showed the highest resistance to low temperature cracking, with a difference of more than 10°C in fracture temperature compared to the reference mixture. Similar thermal cracking properties were found for reference mixtures (using plain binder) and for the asphalt mixtures with polyacronitrile fibres. This indicates a neutral effect of the addition of polyacronitrile fibres for low temperature performance.

In summary it can be concluded that asphalt mixture modification by polyacronitrile fibres and reclaimed asphalt planings results in acceptable performance properties, and potentially improves high and intermediate temperature properties. However, further investigations on the performance properties with different testing methods and in different low and intermediate temperature regimes are needed to better understand the combined effects of polyacronitrile fibres and reclaimed asphalt planings on the performance properties of asphalt mixtures.

## Acknowledgments

This study was part of an international project entitled *Fostering the implementation of fibre-reinforced* asphalt mixtures by ensuring its safe, optimized and cost-efficient use (FIBRA). The financial support of CEDR Project from the European Union is gratefully acknowledged.

# References

- Bueno, M. and Poulikakos, L.D. (2020). "Chemo-mechanical evaluation of asphalt mixtures reinforced with synthetic fibers", Frontiers in Built Environment, 6, 41.
- EN 12591 (2015). Bitumen and bituminous binders. Specifications for paving grade bitumens, European Committee for Standardization, Brussels.
- EN 12697-2 (2015). Bituminous mixtures. Test methods. Determination of particle size distribution. European

Committee for Standardization, Brussels.

- EN 12697-3 (2013). Bituminous mixtures. Test methods. Bitumen recovery: Rotary evaporator. European Committee for Standardization, Brussels.
- EN 12697-22 (2020). Bituminous mixtures. Test methods. Wheel tracking. European Committee for Standardization, Brussels.
- EN 12697-24 (2018). Bituminous mixtures. Test methods. Resistance to fatigue. European Committee for Standardization, Brussels.
- EN 12697-46 (2012). Bituminous mixtures. Test methods. Test methods for hot mix asphalt, Low temperature cracking and properties by uniaxial tension tests. European Committee for Standardization, Brussels.
- EN 12697-5 (2019). Bituminous mixtures. Test methods. Determination of the maximum density. European Committee for Standardization, Brussels.
- EN 13108-8 (2016). Bituminous mixtures. Material specifications. Reclaimed asphalt. European Committee for Standardization, Brussels.
- DIN EN 14023 (2013). Bitumen und bitumenhaltige Bindemittel Rahmenwerk für die Spezifikation von polymermodifizierten Bitumen, European Committee for Standardization, Brussels. Deutsche Fassung (In German).
- Slebi-Acevedo, C.J., Lastra-González, P., Indacoechea-Vega, I. and Castro-Fresno, D. (2020). "Laboratory assessment of porous asphalt mixtures reinforced with synthetic fibers", Construction and Building Materials, 234, 117224.
- Slebi-Acevedo, C.J., Lastra-González, P., Pascual-Muñoz, P. and Castro-Fresno, D. (2019). "Mechanical performance of fibers in hot mix asphalt: A review", Construction and Building Materials, 200, pp. 756-769.
- TL Asphalt-StB. (2013). Technische Lieferbedingung für Asphaltmischgut für den Bau von Verkehrsflächenbefestigung, FGSV Verlag (In German).
- Walther, A., Büchler, S., Cannone Falchetto, A., Wang, D., Riccardi, C. and Wistuba, M.P. (2019). "Experimental investigation on asphalt mixtures prepared with reclaimed asphalt pavement and rejuvenators based on the BTSV method," Road Materials and Pavement Design, 20(7), pp. 1695-1708.
- Wistuba, M.P. (2016). "The German segmented steel roller compaction method state-of-the-art report", International Journal of Pavement Engineering, 17(1), pp. 81-86.